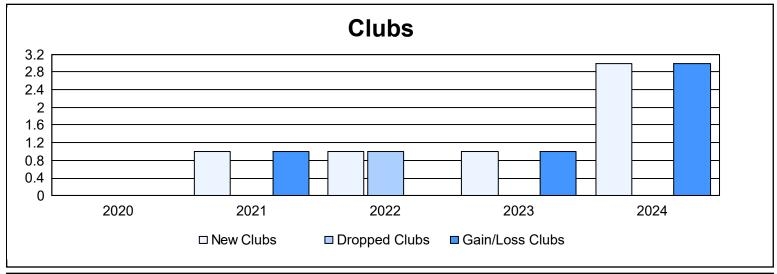
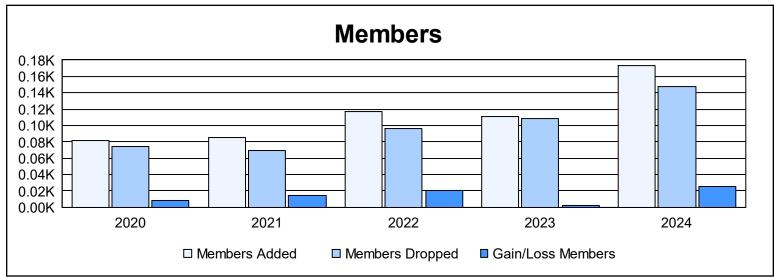
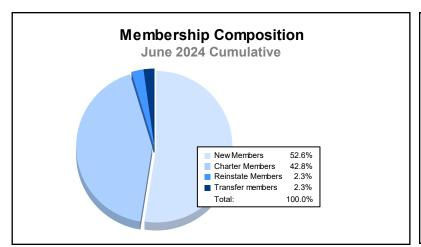
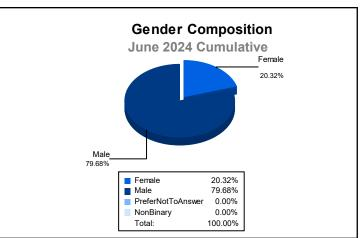
District 111SN As of June 2024 Cumulative

Year	New Clubs	Dropped Clubs	Gain/ Loss Clubs	New Members	Charter Members	Reinstate Members	Transfer Members	Total Member Added	Total Members Dropped	Gain/ Loss Members
2019-2020	0	0	0	71	0	0	11	82	74	8
2020-2021	1	0	1	58	22	1	4	85	70	15
2021-2022	1	1	0	67	34	3	13	117	96	21
2022-2023	1	0	1	79	21	0	11	111	109	2
2023-2024	3	0	3	91	74	4	4	173	147	26
Average	1	0	1	73	30	2	9	114	99	14









MBR0065 Page 2 of 2 9/11/2024 1:36:39PM